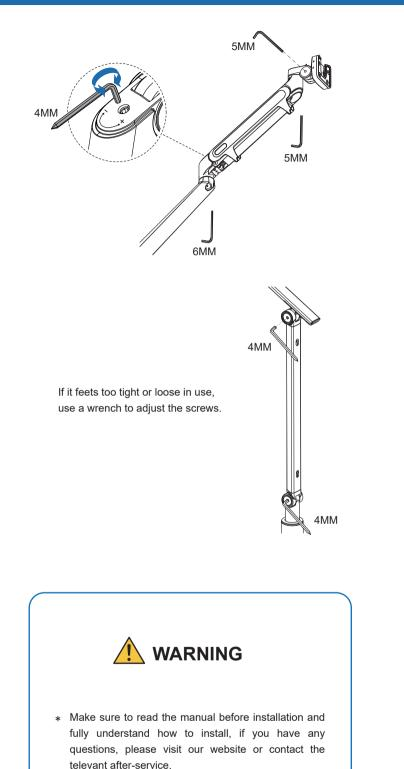
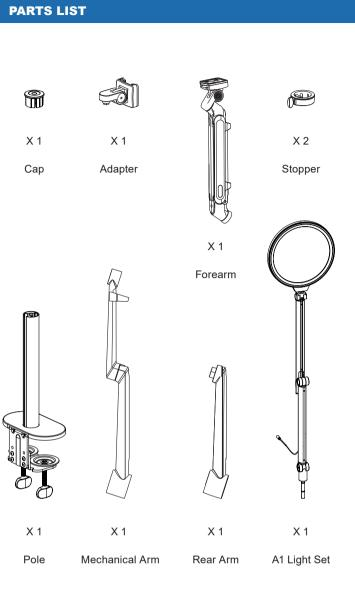
#### **TENSION ADJUSTMENTS**



- \* Kindly please make sure the desktop could bear the weight of mount and monitor before installation.
- \* Please use attached tools or relevant support tools during installation
- \* This product contains small parts, keep these away from children.



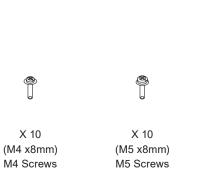
X 2

Vesa Board











X 1

Power Extension Wire

X 1
(3/4/5/6mm)
Hex Wrench

### WARRANTY SERVICE

Never worried when you choose viozon products We offer the best after-sale service to our customer, it only takes a few minutes.

Just send your name and order number to

 $\square$ US service@vio-zon.com EU support@vio-zon.com

And then you will get a complete service like The installation guide, Technical support, New product iteration, buy New similar products in advance, promotions, and warranty service from Viozon.

## **FEEDBACK**

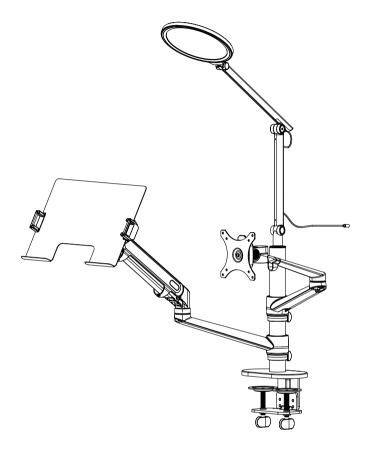
Share it? Let us know with a customer review.

Viozon is focus on high-standard product, we believe Customer drive our product upgrades. And write a review that sharing your experience will help other customers , and this will give us great encouragement and confidence.

And if you have any questions, please feel free to contact us without hesitate.







# **3LT Pro** Installation Instructions

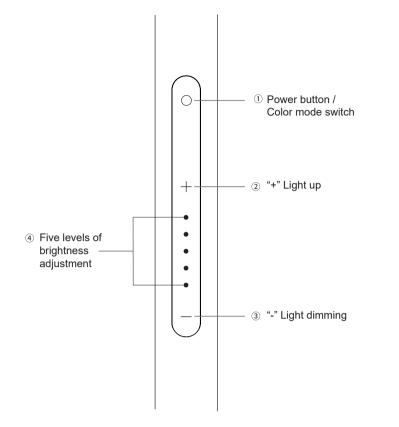


Scan QR code to get install video



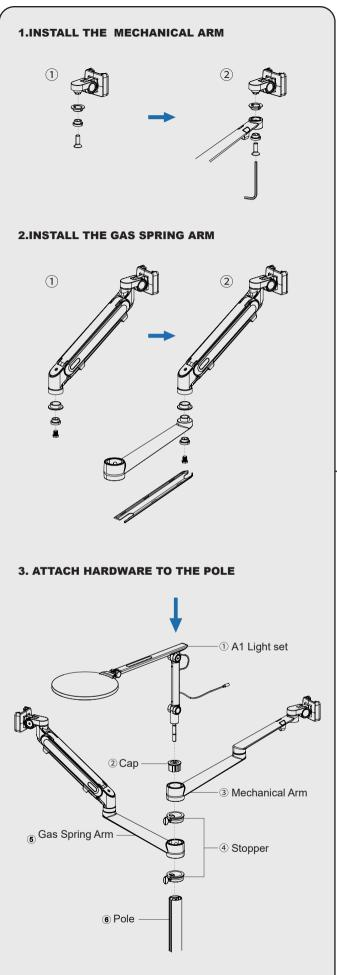
Scan QR code below for more products from viozon

#### LIGHT BUTTON DESCRIPTION



- ① Power button/Color mode switch: Long perss to turn on the light. Click to adjust the color temperature. You can switch between cold light, warm light, and natural light. Long press again to turn off the light.
- ② Light up: Click the "+" to turn up the light, and the top level can be adjusted to the fifth level.
- ③ **Light dimming:** Click the "-" to dim the light and the minimum level can be adjusted to the first level.
- ④ Five levels of brightness adjustment: the light level 1~5 can be adjusted, according to your needs to adjust the appropriate brightness.

LIGHT PARAMETERS		
Product Name	LED Light	
Diameter	7inches	
Electricity Supply	5V/2A	
Color Temperature	3100~6400K	
Brightness	700LUX	
CRI	>95	
Operating temperature	-10~40°C	
Materials	Aluminium alloy+PS/ABS	



Install the hardware to the pole in sequence as shown.

