
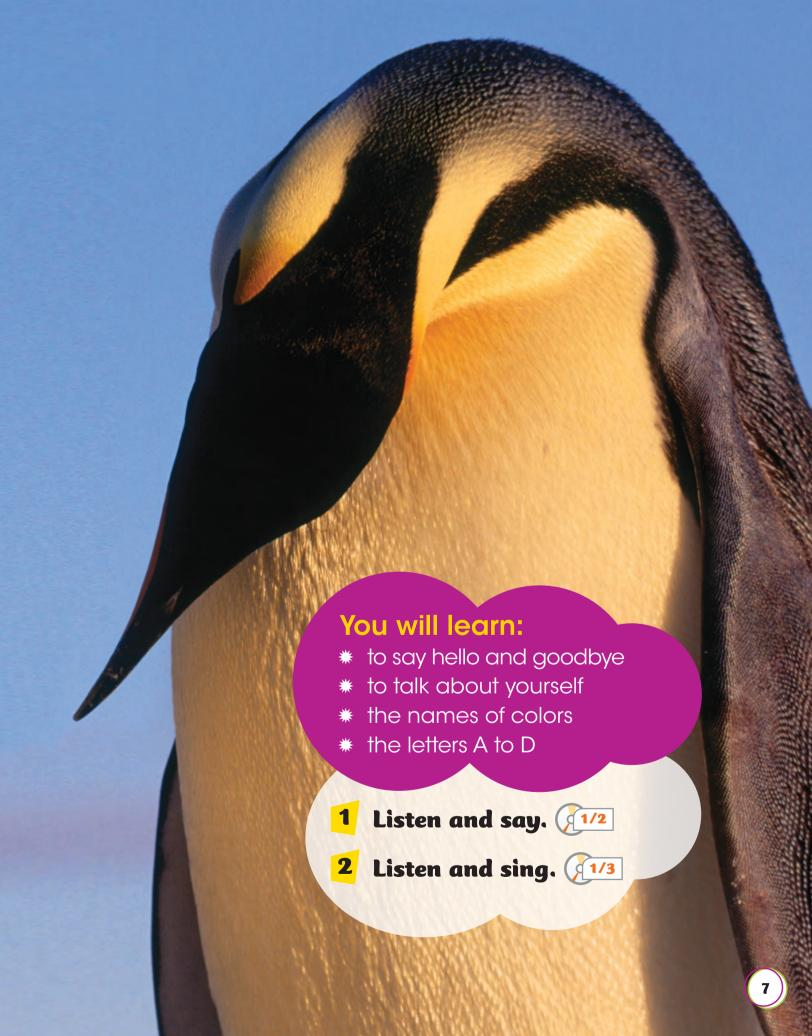


Contents


Unit	Topic	Learning objectives		
1	Hello	 To say hello and goodbye To talk about yourself To learn the names of colors To learn the letters A to D 		
2	School	 To learn the names of school objects To ask the question: What's this? and to answer To say greetings To learn the letters E to H 		
3	Toys	 To name your favorite toys To talk about toys To learn the letters I to L 		
4	Pets	 To talk about pets To describe sizes To talk about things you can do To learn the letters M to P 		
5	My family	 To talk about how you feel and ask about others To introduce a friend and your relatives To talk about your home To learn the letters Q to T 		
6	My body	 To count to 3 To name parts of the body To talk about your mood To learn the letters U to W 		
7	The weather	 To talk about weather To count to 6 To talk about clothes To learn the letters X to Z 		
8	Food	 To name food To talk about your favorite food To count to 10 To learn the letters A to Z 		
Celebrations pages 118-119		Songs and chants pages 120–123		

Vocabulary	Phonics	Lang	uage 💮	Page
NamesColorsPlants	A, B, C, D	What's your name?What color is it?	I'm Chatty. It's green.	6
• School objects	E, F, G, H	What's this?What's that?	It's a pencil. It's an eraser.	20
• Toys	I, J, K, L	I have a bike.This is my bike.	I have an eraser. That is my trumpet.	34
PetsSizesAbilities	M, N, O, P	I can jump.What is it?	My cat can climb. It's a small dog.	48
Family membersRooms	Q, R, S, T	This is my brother.Where's your daddy He's / She's in the kit		62
Body partsNumbersFeelings	U, V, W	I have a big nose.I have small eyes.	He has a small nose. She has big eyes.	76
WeatherNumbersClothing	X, Y, Z	It's sunny and hot.I'm wearing a hat.He's / She's wearing	a hat.	90
FruitSnacksNumbers	A to Z	 Do you like cake? Yes, I do. I like cake. No, I don't. I don't like How old are you? 		104
Word list par	ges 124-125	The alphabet song	pages	126-127





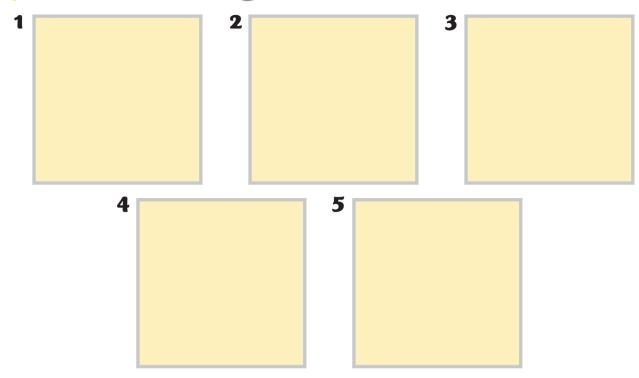
What's your name?



- 1 Listen and say. 🕦
- 2 Listen and read. (1/5



3 Listen and stick. (1/6)



- 4 Listen, chant and point. 1/7
- **5** Look and say.



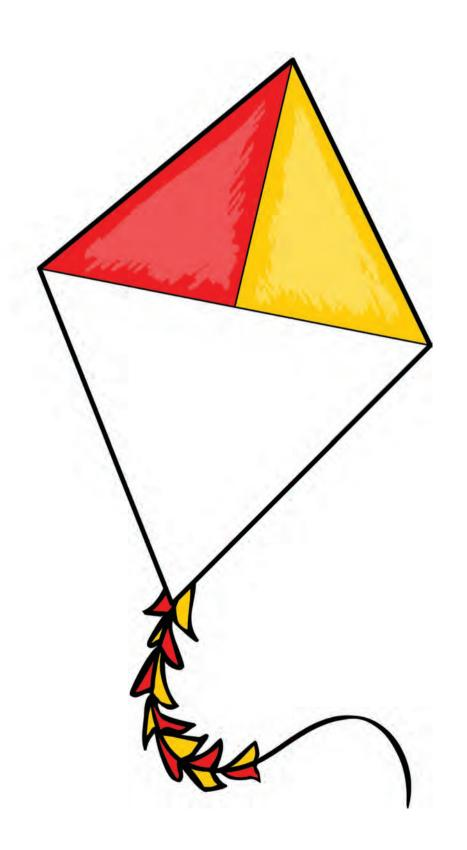
Colors



- 1 Listen and say. (1/8)
- 2 Listen and read. (1/9)



- **3** Color, make and say.
- 4 Listen, color and sing. (1/10)





In the garden




- 1 Listen and say. (1/11
- **2** Listen, number and say. [1/12]






- 3 Listen and chant. (1/13
- 4 Listen, draw and say. 🕕




5 Draw, color and say.



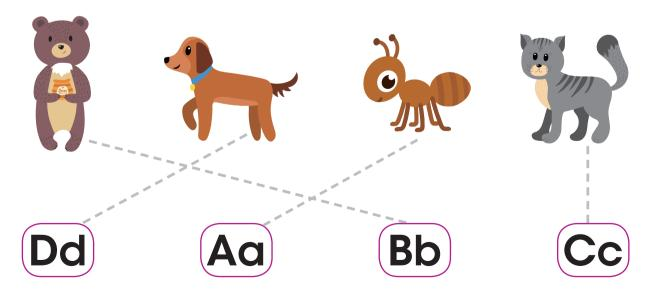


Phonics



- 1 Listen and say. (1/15)
- 2 Point and say.

3 Trace and say.



4 Listen and sing. (1/16



Grammar

What's your name?

I'm Chatty.

What color is it?

It's green.

* What's = What is I'm = I am It's = It is

- Listen and say. (1/17
- 2 Write and say.



What's your name?



3 Match and say.

It's yellow.

It's red.

It's blue.
















1 Watch, check and say.



2 Watch, color and say.



Songs and chants

Unit 1



Hello, hello, hello!
It's nice to see you!
Hello, hello, hello!
It's nice to see you!
Goodbye, goodbye, goodbye!
See you next time!
Goodbye, goodbye, goodbye!
See you next time!



What's your name?(x3) I'm Fred.
What's your name? (x3) I'm Kate.
What's your name? (x3) I'm Snap.
What's your name? (x3) I'm Honey.
What's your name? (x3) I'm Chatty.



Yellow and red. Tell me please. Yellow and red. What color is this? Orange! Orange! (x2)



Tree, tree. It's a tree. (x2)
It's a green tree. It's a green tree.
Flower, flower. It's a flower. (x2)
It's a blue flower. It's a blue flower.

Unit 2



It's a school. It's a school. It's a cool school. (x3)

Unit 3



Red toy, yellow toy, I love you! Red toy, yellow toy, Blue toy, too! (x2)



This is my blue car, blue car, blue car, blue car, My blue car. It's great!
This is my green ball, green ball, green ball, My green ball. It's great!
This is my red plane, red plane, red plane, red plane, My red plane. It's great!
This is my yellow drum, yellow drum, yellow drum, My yellow drum. It's great!
This is my orange kite, orange kite, orange kite, My orange kite. It's great!

Word list

Unit 1

Lesson 1

Fred Kate Snap Honey Chatty

Lesson 2

red yellow orange kite

Lesson 3

blue green flower tree

Lesson 4

ant bear cat dog

Unit 2

Lesson 1

pencil crayon pen eraser

Lesson 2

children

classroom desk chair board

Lesson 3

school school bag pencil case book

Lesson 4

egg fish girl house

Unit 3

Lesson 1

toys car plane ball drum

Lesson 2

present teddy bear doll truck

Lesson 3

guitar trumpet bike train boat

Lesson 4

insect jump kite lion

Unit 4

Lesson 1

parrot hamster goldfish canary rabbit

Lesson 2

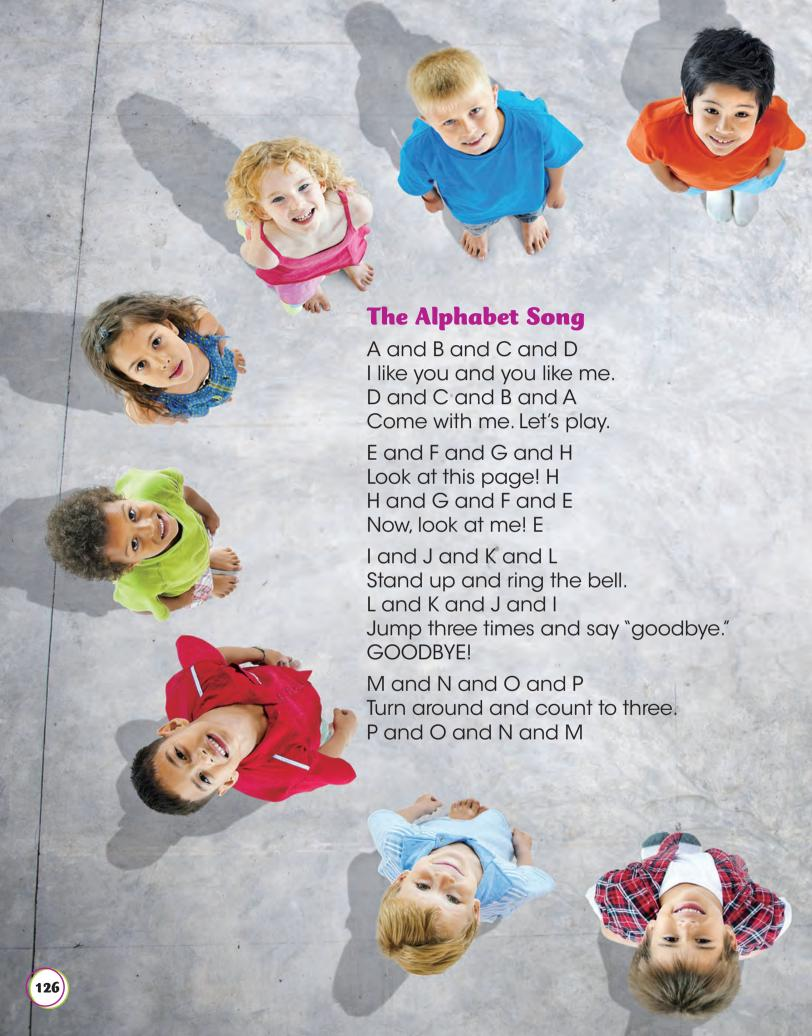
cat dog small big

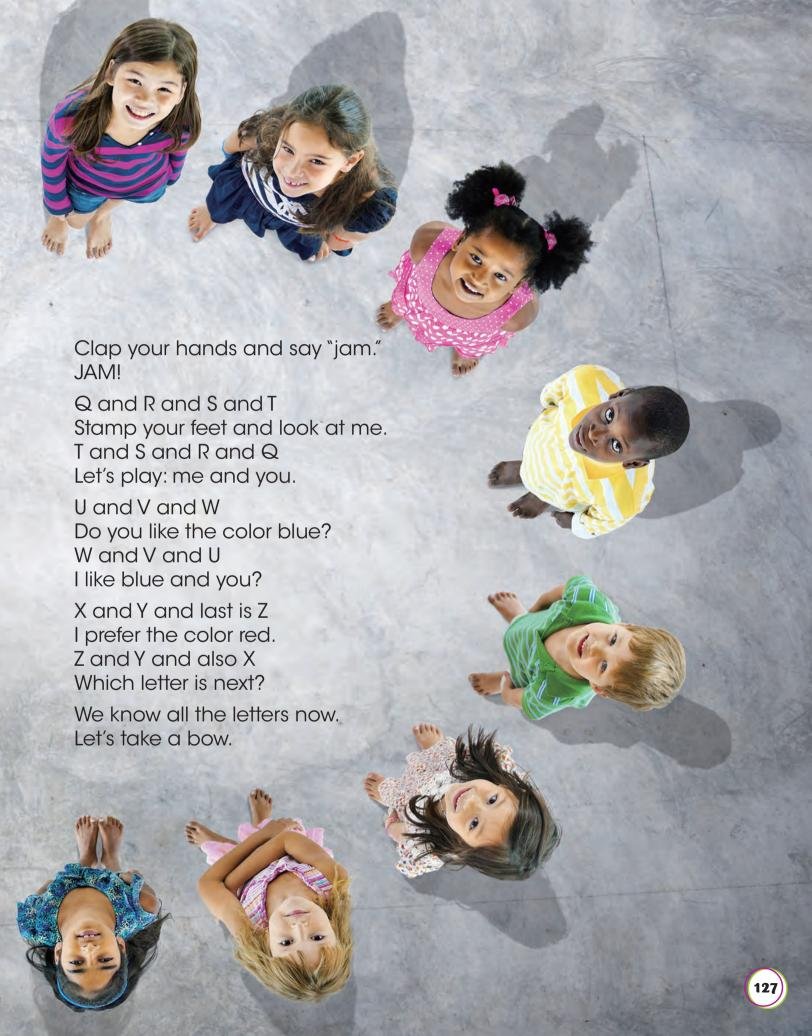
Lesson 3

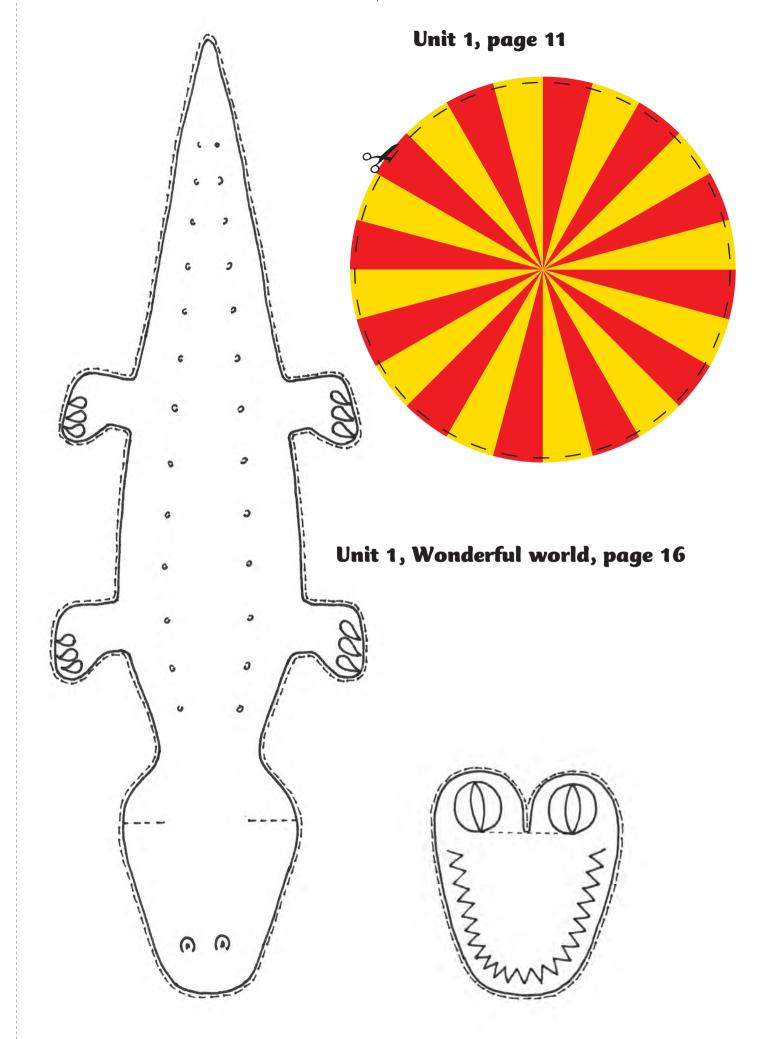
climb swim jump run

Lesson 4


monkey nose octopus pig







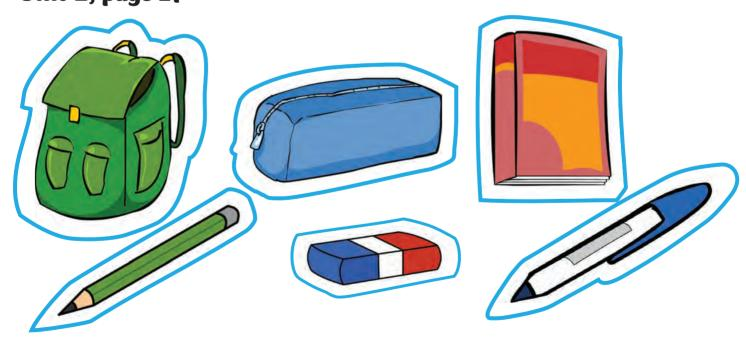
Unit 1, page 9











Unit 3, page 40












CEFR Pre-A1 AMERICAN ENGLISH



Powered by National Geographic photographs and videos, **All Together** weaves the skill-building, grammar, and phonics young learners need into content-rich lessons and projects.

- National Geographic photography and videos motivate learners by bringing the world to the classroom
- Step-by-step language development gives learners essential skills, phonics, and grammar for real-world practice
- Wonderful World projects teach 21st century skills communication, collaboration, critical thinking, and creativity
- Classroom eBook lessons put class structure and fun-filled activities at the teacher's fingertips

Components

For students:


Student Book with audio CDs Workbook

For teachers:

Digital resource pack comprising presentation tool with all audio and videos, detailed teacher's guide, test bank, and flashcards













Bringing the world to the classroom and the classroom to life

NGL.Cengage.com/ELT

